
## An Introduction to Dam Ownership



Meg Galloway
Miriam Anderson
Dam and Floodplain Section

#### Information for Owners

- History of Dams
- Dam Regulation
- Dam Inspection
- Emergency Action Plans
- Inspection Operation and Maintenance Plans
- Dam Transfer
- Grant Programs



# History of Dams

Wisconsin is a state that was built by dams









#### Utility

to





#### Municipal Ownership

Real


Estate



Development

#### Flood Control

#### Recreation



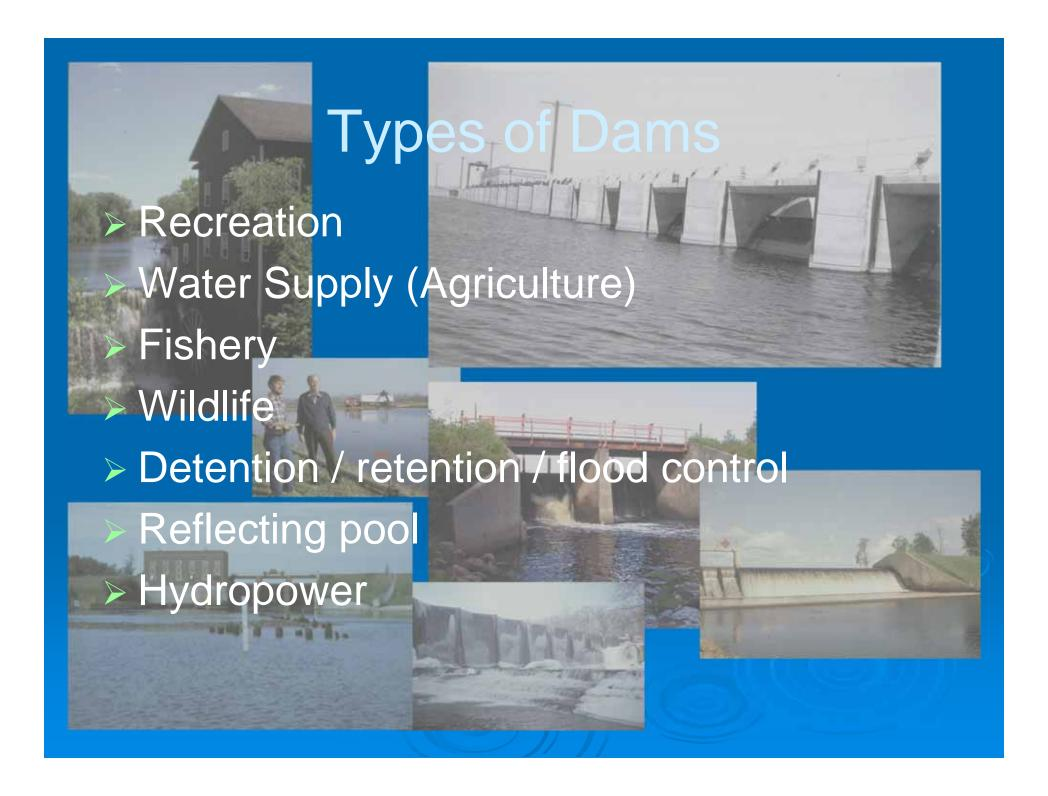
Raised Lakes

Ag/Wildlife

# WISCONSIN DAMS

LARGE DAMS
 SMALL DAMS

# Wisconsin has over 3700 dams



#### Dams in Wisconsin

#### **Benefits of Dams**

- + Power generation
- + Navigation
- + Reservoir creation
- + Agricultural use
- + Waterfowl habitat





#### **Impacts of Dams**

- Fragment river habitat
- Disrupt stream flow and flooding patterns
- Increase water temperature
- Decrease dissolved oxygen
- Block fish migration

#### Dam Regulation



#### A Dam Is....

...Any artificial barrier, together with appurtenant works, built in or across a watercourse for the primary purpose of impounding or diverting water.



### Reasons to Regulate Authority in Chapter 31, State Statutes

Protection of public rights in navigable water - Public Trust Doctrine


Protection of life, health and properrty from unsafe dams.

#### Classification

- Waterway Type Public Trust
  - Navigable vs Nonnavigable

- Size Public Safety
  - Large vs Small

#### Large Dam



Structural Height > 6 feet ...and...

Maximum Storage >= 50 acre feet

or

Structural Height > =25 feet ...and...

Maximum Storage >15 acre feet

or

Any dam that causes a significant threat to life or property

#### Dam Hazard Rating

- Hazard potential classifications are:
  - High hazard probable loss of life
  - Significant hazard significant property damage but no loss of life
  - Low hazard no loss of life or significant property damage
- Base hazard rating on existing development and land use controls, not condition of the dam

#### Dam Regulation

- Permitting new dams
- Dam transfers
- Levels and flows
- Plan approval for repair/reconstruction/removal
- Approve EAP and IOM documents
- Process abandonment permits
- Safety Inspections
- Emergency response

Primary responsibility of WMEs & WMSs

#### Regulation Requirements

- A permit or application/approval may be required to:
  - Repair, enlarge, or alter a dam
  - Construct or reconstruct a dam
  - Remove or breach a dam
  - Drawdown or maintain altered water levels
  - Transfer ownership/financial responsibility

The responsibility for proper operation, maintenance, and inspection of dams falls upon dam owners.

#### Owner Responsibility

- Operate and Maintain in Safe Manner
- Perform Periodic Inspections
- Prepare and Implement EAP/IOM Plans
- Obtain Appropriate Permits/Approvals
- Coordinate Operation with Others
- Keep Informed About Regulations

#### Dam Inspection

- Dam inspection is a key element of a dam safety program
- The State may/must enter and inspect (Ch 31.19)
  - Mandatory 10 year inspection (Significant & High Hazard)
  - On discretion or upon complaint
  - To ascertain compliance or enforce conditions of approval
  - determine water levels or appropriate operation

#### Dam Inspection

- Owners of large dams are required to inspect their dam periodically inspected by a P.E. at a frequency based on hazard.
  - High = every 2 years (4 x between DNR inspections
  - Significant = every 3-4 years (2 x between DNR inspections)
  - Low = once every 10 years

#### Dam Inspection

- Submit report within 90 days
  - Results of inspection
  - Identified deficiencies
  - Recommendations
- Inspection schedules have been established and can be viewed on website <a href="http://dnr.wi.gov/topic/Dams/damSearch.html">http://dnr.wi.gov/topic/Dams/damSearch.html</a> search on dams, click owner tab, click Dam Search

#### **Purpose of Inspections**

- > Look for CHANGE in Conditions
- Identify O & M needs
- Identify small problems before they become big problems
- Identify early warning signs of failure

Dam owners should inspect their dam more frequently than state mandate

Common Problems

Trees and Brush

Deteriorated Concrete

Woody Vegetation

Deteriorated Outlet Pipe


> Trees and Brush

Inoperable Gates

Woody Vegetation


Embankment Erosion/Seepage

Trees and Brush



#### EAP & IOM Requirements

- Emergency action plans (EAPs) and Inspection, Operation and Maintenance Plans (IOM) are required by the State for large dams...
  - At the time of initial dam construction
  - Upon reconstruction, substantial alteration or approval to raise and enlarge a dam
  - After a dam failure incident
  - Directive as a result of an inspection



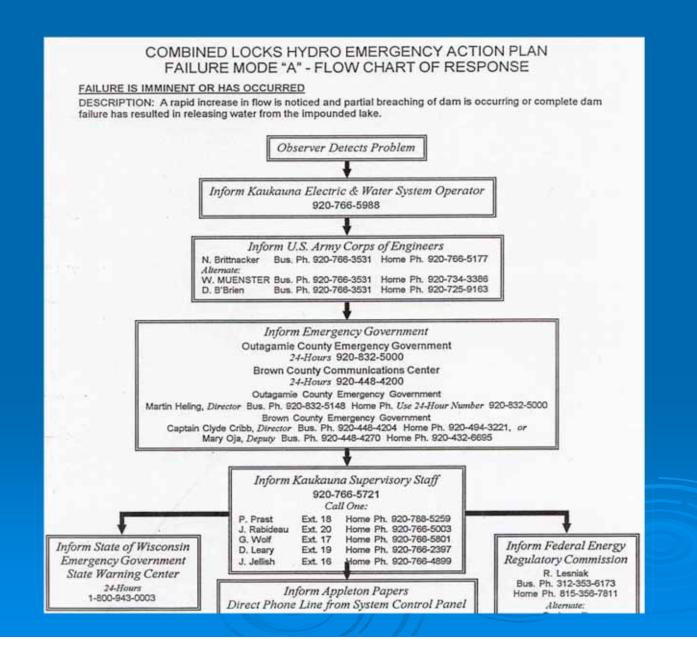
#### **Emergency Action Plan**

- Formal Document unique to each dam
- Identifies potential emergency conditions
  - Failure in progress
  - Potential failure conditions exist
  - Flooding condition, no threat to dam
- Specifies procedures to:
  - mitigate problems at dam
  - notify effected population
  - Activate emergency services


#### **Emergency Action Plan**

- Provides information for local emergency managers
- Identifies notification responsibilities
- Completed by dam owner in coordination with local emergency managers
- Document is signed by parties with response responsibility
- > Template available on website

#### **EAP Flow Chart**



#### **EAP Inundation Map**



#### Dam Failure Notification

- 1. Name, title, callback number of reporter
- 2. Name, location, county, river of dam
- 3. Time of failure, if failure has occurred
- 4. Present condition of dam (overtopping, seeping (clear/cloudy), concrete cracking, gate operability, downstream boils, breach, culvert failure)
- Who else contacted
- 6. Areas threatened downstream
- 7. Agencies/personnel on-site
- 8. Weather conditions

## IOM Plan proper prior planning prevents.....



#### **IOM Plan**

- > Plan should include...
  - water level orders and procedures to maintain levels
  - Procedure for recording operation and levels
  - An operation schedule
  - A maintenance schedule and procedures
  - Names and telephone numbers of key people
  - Maintenance should include all area identified on the "Dam Inspection Checklists" which are used to inspect the dam.
- Template is available on website

#### Dam Transfers

- ➤ s. 710.11, State Statutes Transfer of land where dam exists. A person may not accept the transfer of the ownership of a specific piece of land on which a dam is physically located unless the person complies with s. 31.14(4) (financial responsibility or ownership/access)
- Both the seller of property on which a dam is located, and the buyer of the property, must cooperate to complete the dam transfer process.
- Realtors, attorneys, and lenders are required by law to advise clients of these requirements.
- If dam transfer requirements are not met, the real estate transaction may be nullified.

#### Dam Transfers

- > Key elements of transfer
  - Inspection
  - Proof of financial responsibility
  - Transfer of permit or approval
- Identifies potential dam deficiencies, allowing buyer to understand the responsibility and potential liability of dam purchase
- > Helps assure responsible ownership

#### Dam Transfers

- Application and fee required for transfer (processed by WMS/WME for county)
- Statutes limit who can assume ownership of a dam.
- Ownership can be transferred from
  - a private individual to another private individual;
  - a private individual to a municipality; or
  - a municipality to another municipality.

# Dam Funding


Dam owners have ultimate responsibility for the bringing their dams into compliance with all applicable requirements. The legislature has provided funding in the past to assist some owners with these responsibilities.

NR 335 - Municipal Dam Grants

> NR 336 - Dam Removal Grants

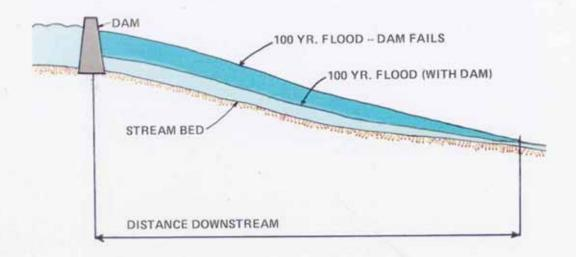
# Remember...

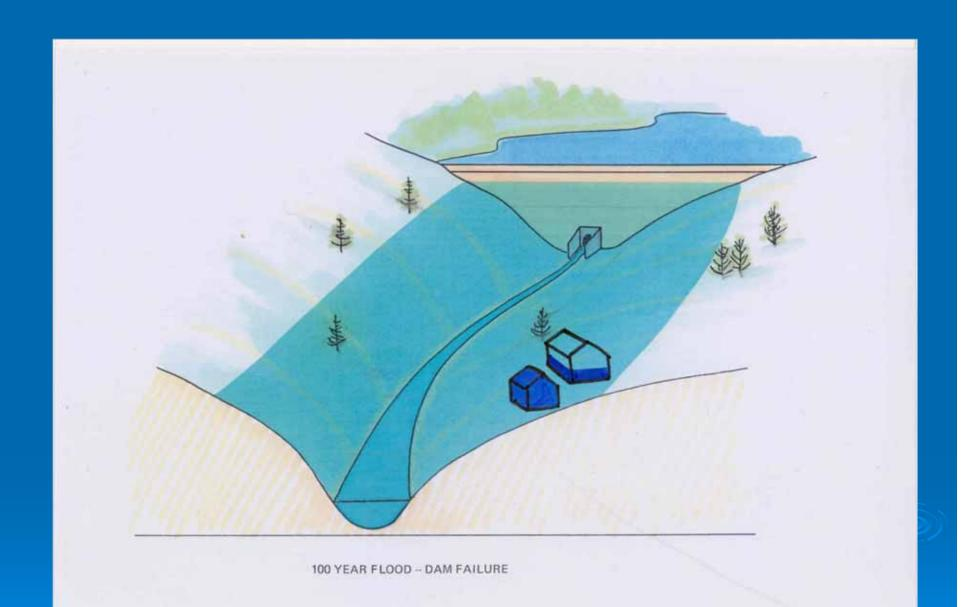
# ...Be Dam Safe

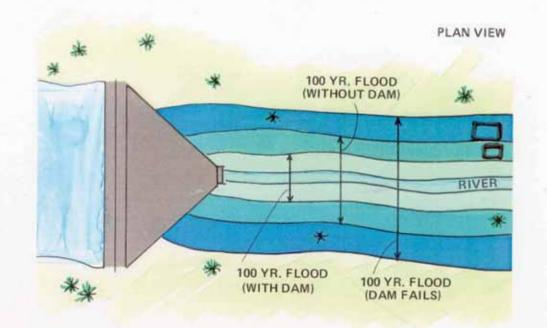


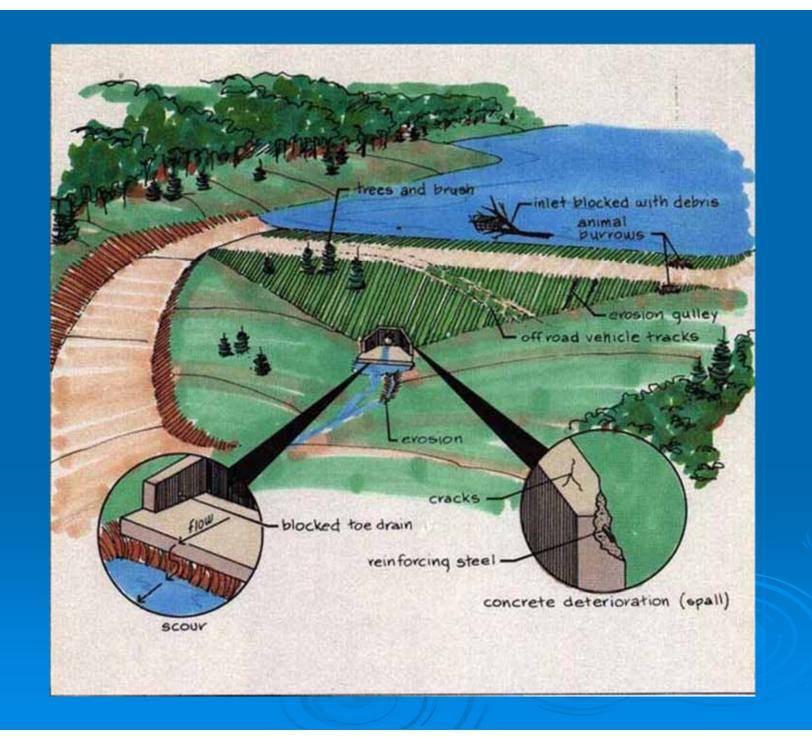


#### PROFILE









#### Statutes – Codes - Guidance

- Chapter 31, State Statutes
- > NR 300 Fees
- ▶ NR 330 Signing
- NR 333 Design Standards, Large Dams
- > NR 335 Municipal Grant Program
- ➤ NR 353 Wetland Restoration Projects
- NR 336 Small Dam Removal/Abd. Dam Grants
- NR 331 Fish Passage
- Water Regulation Handbook
  - Chapters 130 (levels/flows) & Chapter 140 (dams)

### "Safe" vs "Unsafe" Dams

- A "Safe" Dam is compliant with Requirements in NR 333 and NR 116
  - Design Spillway Capacity
  - Appropriate Zoning for Hazard
  - Adequate Stability
  - Approved EAP & IOM
- An "Unsafe" Dam has deficiencies which could result in the improper operation or failure of a dam (capacity, stability, seepage, animal burrows, erosion, vegetation, ownership)

## Safety Deficiencies

- A condition that impairs or adversely affects the safe operation of a dam.
  - Embankment cracks, erosion, or deep animal burrows.
  - Unusual seepage.
  - Dam instability.
  - Inadequate spillway capacity
  - Outlet weakness

#### **Most Common Causes of Dam Failure**

➤ Overtopping

▶ Capacity

➤ operation

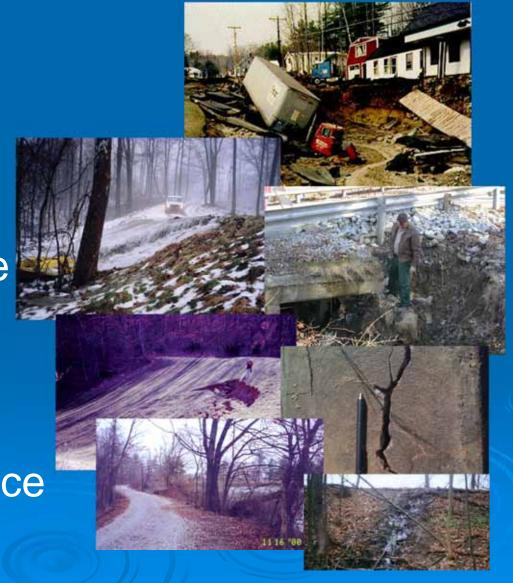
>Structural failure

➤ Slope failure

➤ Cracking

>Poor maintenance

**Piping** 



# Dam Failure Anaylsis

- Used for three purposes
  - Identify the innundation area and determine the hazard potential
  - Determine the design capacity requirements
  - Incorporate into the Emergency Action Plan
- Data intensive analysis done by engineering consultant

### Transfers

- Application with fee
- > Ch 140
  - 16 Transfer of existing dams
  - 32 Financial capability
  - 40 Transfer of ownership
  - 55 Transfer process
  - 56 Establishing Financial responsibility
- For large dam, do full inspection or use recent inspection to establish conditions
- Differences between permitted dams and mill dams. Don't always do a formal transfer.