Shoreline Erosion Control Techniques 101 Part 2

2010 Wisconsin Lake Convention

Stacy Dehne, DATCP Conservation Engineer Jean Hansen, Oneida County Conservation Specialist Carolyn Scholl, Vilas County Conservationist

Talking Points

Techniques Possibilities Materials Discussion

Project Examples - Before / After

Various Techniques or Combinations of Techniques

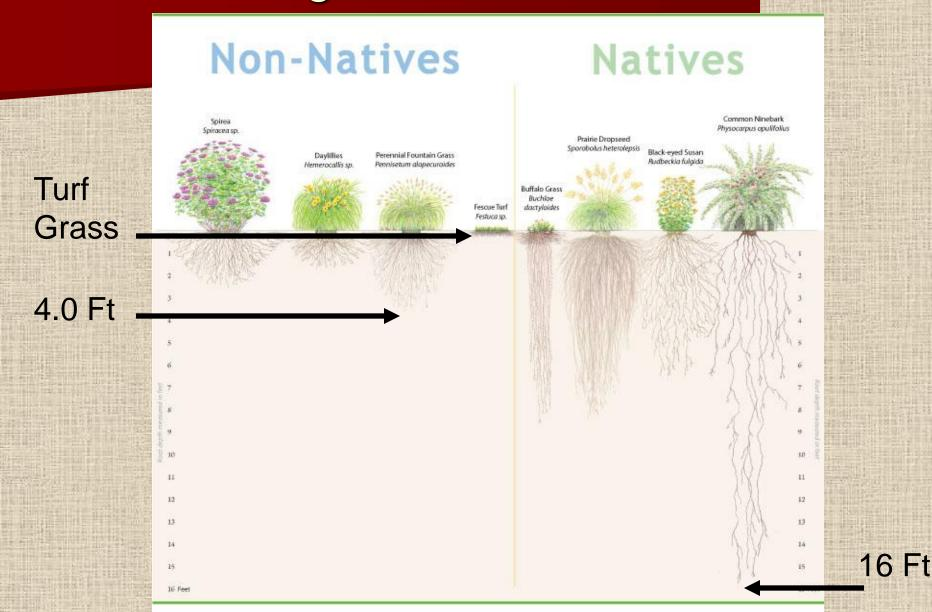
Natural Shoreline Native Plantings Biolog w/ Plantings Branch Box Breakwater Brush Mattress Live Fascine **Branch Packing Vegetated Geogrid**

Rock Riprap Rock Riprap w/ Live Stakes; "vegetated riprap" Demo/Experimental


Natural Shoreline

Left natural **Buffer of vegetation** left intact, i.e.no mow May have access to water, i.e. path, dock, stairway, etc. **Removal of invasive** species Easiest to maintain

Techniques Vegetation Holds Soil




Shrubs & Trees




Biolog

3 YEAR OLD BIOLOG


Brush Mattress



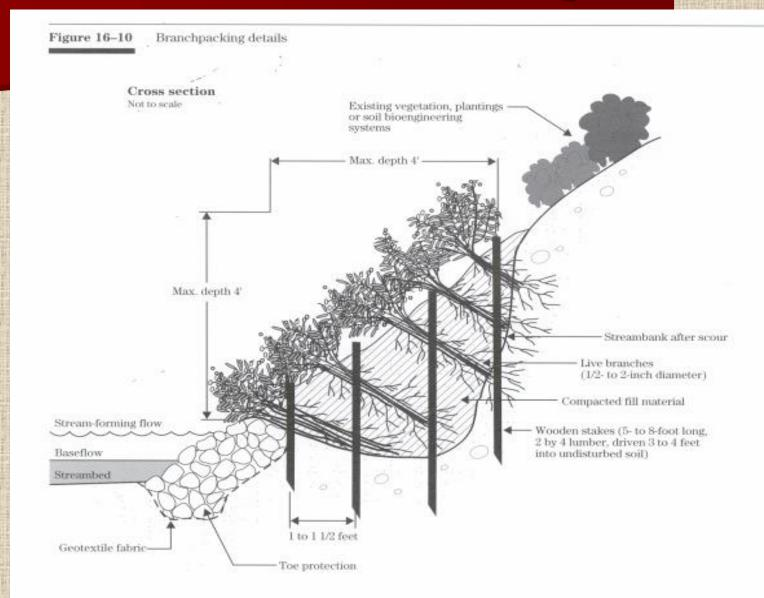
Live Fascine



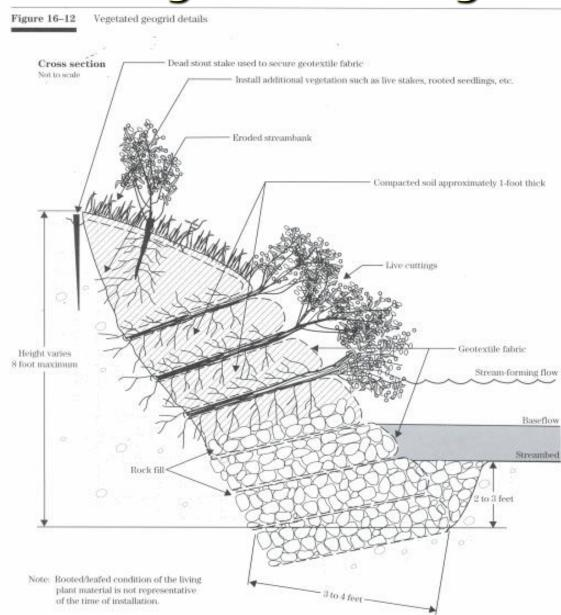
Techniques Branchbox Breakwater



Branch Packing

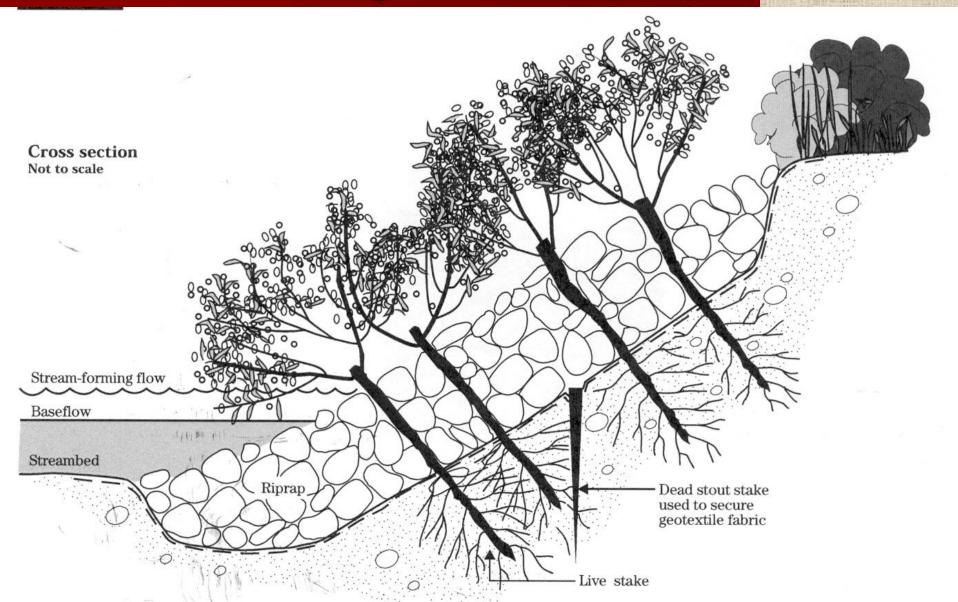


Vegetated Geogrid



Vegetated Riprap

Techniques



Project Examples Before / After

AMNICON LAKE BEFORE

AFTER

3 Carlow

N AA





• AFTER















Not Advised!